


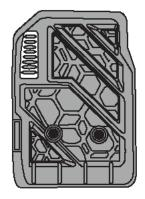
Tacoma 2016 - 2022+

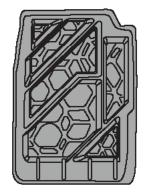
INSTALLATION MANUAL

FLOOR LINERS SET TACOMA 2016

PART #: TO02A16








LH ALL TYPE OF CABS RH
PART: 1140ENTUTO02A18 PART: 1140FNTUTO02A17



IMPORTANT

NOT DESIGNED OR RECOMMENDED FOR MODELS EQUIPPED WITH VINYL FLOORING







READ CAREFULLY BEFORE INSTALLATION

CHECK LIST

ITEM	DESCRIPTION	DRAWING	AMOUNT
A	DOME - AIRDESIGN	<u>airdesia</u>	Included 3 pcs



Tacoma 2016 - 2022+

INSTALLATION MANUAL

BEFORE INSTALLING

MAKE SURE YOUR VEHICLE ALREADY HAVE OEM CAR MAT FASTENERS YOU MUST HAVE THEM FOR PROPER INSTALLATION



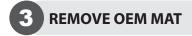
DRIVER'S SIDE



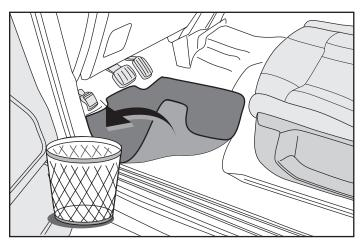


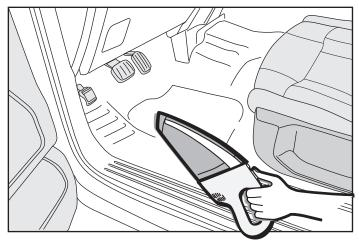


IF IT DOES NOT HAVE, GET THIS PARTS FROM YOUR LOCAL DEALER

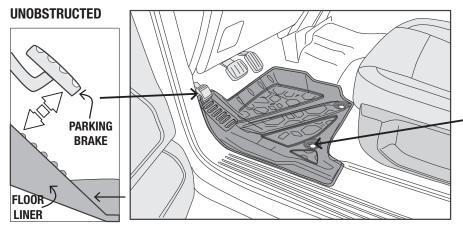

















Tacoma 2016 - 2022+

INSTALLATION MANUAL

FOR CO-DRIVER'S SIDE REPEAT STEPS 3 & 4

FOR REAR SIDE REPEAT STEPS 3 & 4

RH

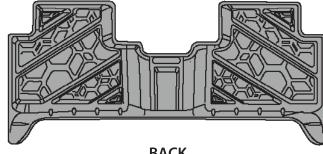
FRONT



BACK

REAR

FRONT

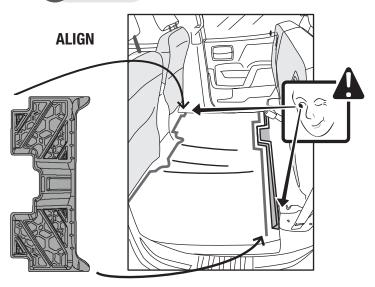


BACK









IMPORTANT

FAILURE TO CORRECTLY INSTALL OR RE-INSTALL THE FLOOR LINER TO THE ABOVE INSTUCTIONS COULD RESULT IN THE LOSS OF CONTROL OF THE VEHICLE AND DEATH OR SERIOUS INJURY.

REGULAR CLEANIGN EXTENDS THE LIFE OF YOUR FLOOR LINERS. CLEAN USING ONLY A MILD DETERGENT SOAP AND WATER. DO NOT USE HARSH CHEMICALS OR ABRASIVE TYPE CLEANERS AS THESE PRODUCTS MAY DAMAGE THE FLOOR LINER.